Medium-term Coal Market Report 2012

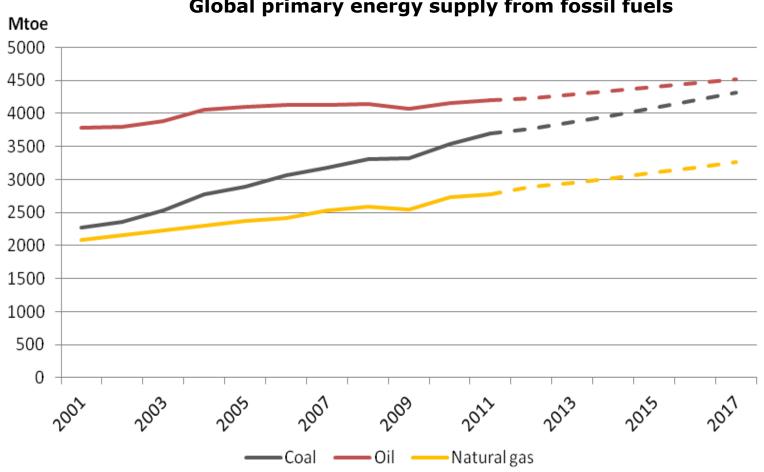


Keisuke Sadamori. Director, Energy Markets and Security.

Brussels, 21 January 2013

© OECD/IEA 2012

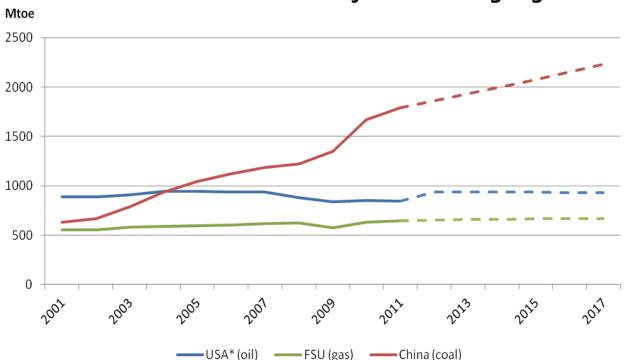




Global primary energy supply from fossil fuels

- Coal demand keep growing
- And so, too, coal trade

China is coal. Coal is China



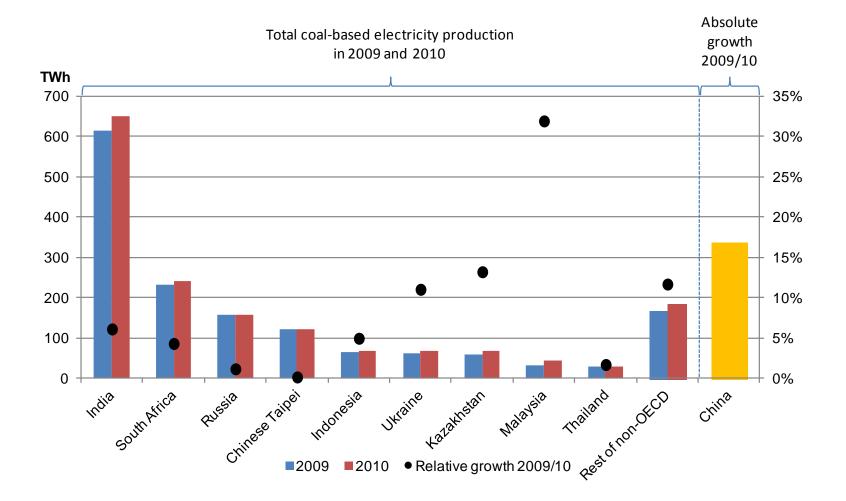
Fossil fuel demand in major consuming regions

* The increase in US oil demand in 2012 is caused by differing definitions. While historic data for US oil demand are based on IEA's *Oil Information*, projections of US demand refer to US50 oil demand as defined in Table 2 of IEA's *Medium-Term Oil Market Report 2012*.

International

iea

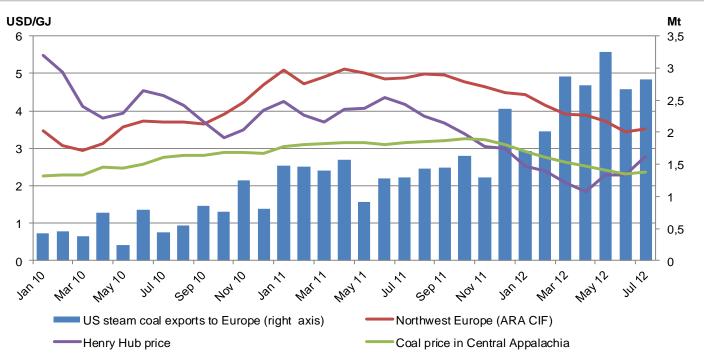
Power generation in non-OECD is crucial



International

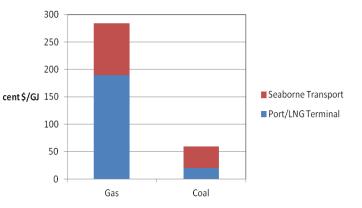
iea

US shale gas switches on coal in Europe



Typical cost breakdown for 5000 km transport

- Higher transportation costs for gas hinders regional integration
- In Europe, coal reacts stronger than gas to US low prices

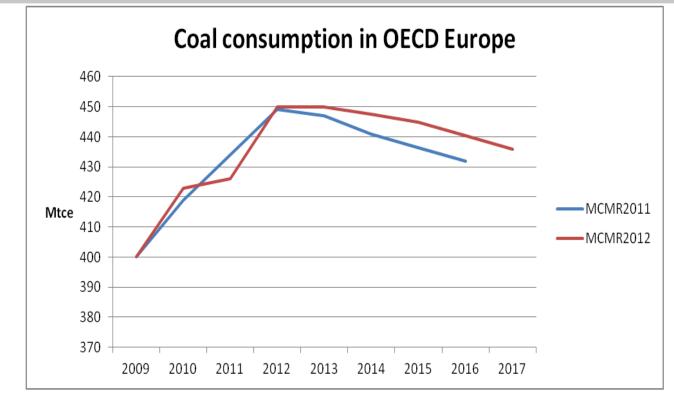


International

iea

A golden age of coal in Europe?

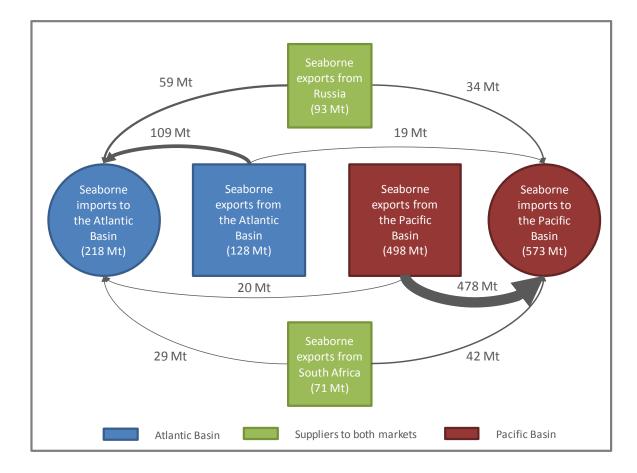




- Low carbon prices: the Eurozone crisis is a surprise, but the renewable ramp up is not
- Gas to coal switch is already limited by system operation constrains
- The need for conventional generation is declining
- Decomissioning of old plants is sure, but economics of new coal to build is questionable

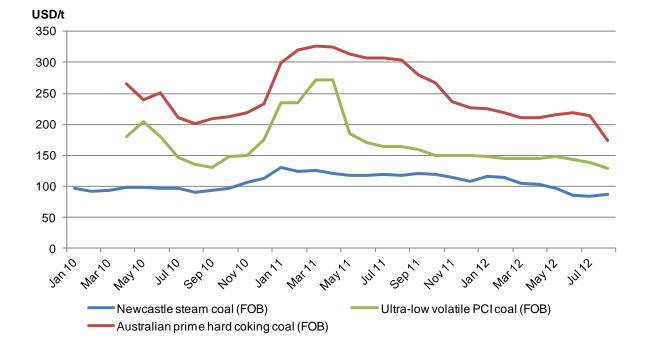
Moving East



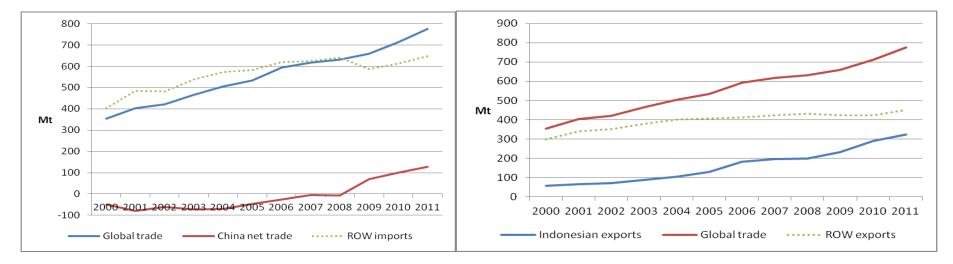


Coal prices are back in sync



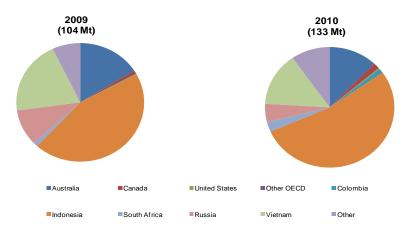


Indonesia-China, a good partnership



Seaborne steam coal trade

Steam coal imports to China



Indonesia meets much of Chinese demand

For Chinese utilities, Indonesian coal is a good option

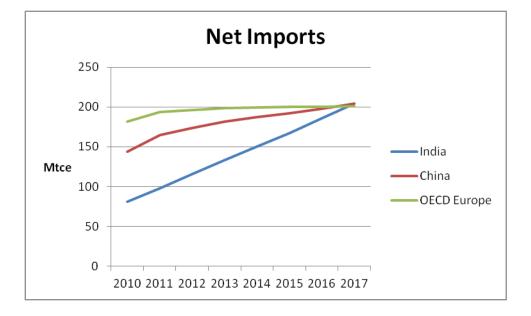
For low cost Indonesian producers, Chinese coal thirst was good business

International

iea

From Beijing to India?

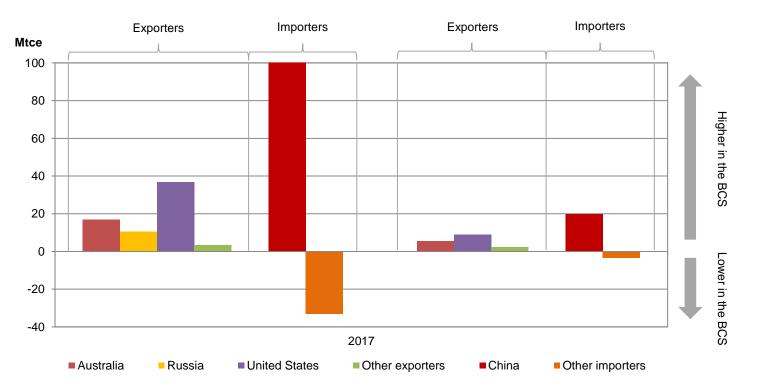




Selected investments of Indian companies in coal assets

Country	Number of investments	Acquired resources/reserves (Mt)	Capital expenditure (USD Million)
Australia	9	17 138	7 612
Indonesia	28	6 271	4 526
South Africa	4	377	3 300
United States	3	348	820
Total	44	24 134	16 258

Chinese slow-down can affect seaborne coal trade



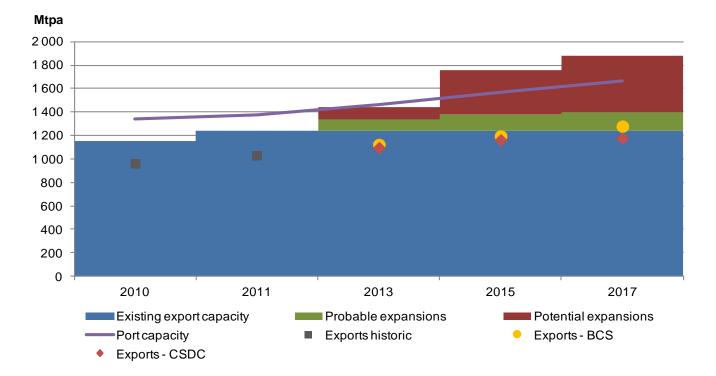
Thermal coal

Metallurgical coal

International Energy Agency

iea

Two steps forward



Outlook for global export capacity utilisation for seaborne hard coal until 2017

International

Energy Agency

iea



International

iea

KEY MESSAGES



- Coal demand rises over the outlook period, approaching oil
- Driven mainly by power generation in non OECD countries
- Shale gas revolution led to decline in coal consumption in the US, and to increased use of coal in Europe
- The large gas-to-coal switch in Europe is projected to peak in 2013
- Whereas China will surpass the rest of the world in coal consumption, India will gain importance in coal market, becoming the largest seaborne coal importer
- Seaborne coal trade will continue to increase unless there is a slowdown in Chinese economy
- •Announcements of cuts and layoffs, despite many projects in the pipeline



Thank you for your attention